LG STUDIO

SWWE50N3/SWWG50N3

Front Load 5.0 cu. ft. Washer and 7.4 cu. ft. Dryer Wash Tower

5.0 cu. ft. Washer and 7.4 cu. ft. Dryer Single Unit Wash Tower™

Al Sensor Dry and TurboSteam®

Allergiene® Cycle

AI DD® 2.0 Advanced Washing with Soil Sensor and TurboWash® 360

Touch Electronic Center Control® Panel with LCD Display

- ezDispense® Automatic Dispenser
- Tinted Round Tempered Glass Door
- ThinQ[®] Technology with ThinQ Care

ENERGY STAR® Most Efficient

SUMMARY	Washer	Dryer	
Туре	Front Load Washer	Front Load Dryer	
Capacity (cu.ft.)	5.0 cu. ft.	7.4 cu. ft.	
Color	Noble Steel		
APPEARANCE	Washer	Dryer	
Touch Buttons	Ye	25	
LCD Display	Yes		
Center Control™	Yes		
ENERGY	Washer	Dryer	
ENERGY STAR® Qualified	Ye	25	
CEE Tier	Advanced Tier	-	
IMEF	3.1	-	
IWF	2.9	-	
CEF	-	Electric: 3.94 Gas: 3.49	
PROGRAMS	Washer	Dryer	
No. of Programs	12 (+14)	12 (+13)	
	Normal, AI Wash, Bed- ding, Delicates, Towels, Quick Wash, Heavy Duty, Allergiene™, Perm. Press, Tub Clean, Bright Whites™, Sanitary	Normal, AI Dry, Bedding, Delicates, Towels, Quick Dry, Timed Dry, Antibacterial, Perm Press, Steam Fresh™ Heavy Duty, Air Dry	
OPTIONS	Washer	Dryer	
No. of Options	18	14	
	TurboWash™, Steam,		
	Extra Rinse, Pre- wash, Drum Light, Control Lock, Signal, Wi-Fi/Remote Start, ezDispense™, Cold Wash™, Fresh Care, Delay Wash, Cycle List Edit, ezDispense™ Nozzle Clean, Smart Diagnosis, Cycle Optimization, Brightness, Factory Reset	TurboSteam™, Energ Saver, Low Static, Winkle Care, Damp Dry Signal, Drum Ligh Cycle List Edit, Signa Smart Diagnosis, Control Lock, Cycle Optimization, Wi-Fin, Remote Start, Brightness, Factory Reset	
	Extra Rinse, Pre- wash, Drum Light, Control Lock, Signal, Wi-Fi/Remote Start, ezDispense TM , Cold Wash TM , Fresh Care, Delay Wash, Cycle List Edit, ezDispense TM Nozzle Clean, Smart Diagnosis, Cycle Optimization, Brightness, Factory Reset Washer	Saver, Low Static, Wrinkle Care, Damp Dry Signal, Drum Ligh Cycle List Edit, Signa Smart Diagnosis, Control Lock, Cycle Optimization, Wi-Fi, Remote Start, Brightness, Factory Reset Dryer	
	Extra Rinse, Pre- wash, Drum Light, Control Lock, Signal, Wi-Fi/Remote Start, ezDispense ^{IM} , Cold Wash ^{IM} , Fresh Care, Delay Wash, Cycle List Edit, ezDispense ^{IM} Nozzle Clean, Smart Diagnosis, Cycle Optimization, Brightness, Factory Reset Washer 5	Saver, Low Static, Winkle Care, Damp Dry Signal, Drum Ligh Cycle List Edit, Signa Smart Diagnosis, Control Lock, Cycle Optimization, Wi-Fi, Remote Start, Brightness, Factory Reset	
No. of Wash/Rinse Temps Wash/Rinse Temps	Extra Rinse, Pre- wash, Drum Light, Control Lock, Signal, Wi-Fi/Remote Start, ezDispense™, Cold Wash™, Fresh Care, Delay Wash, Cycle List Edit, ezDispense™ Nozzle Clean, Smart Diagnosis, Cycle Optimization, Brightness, Factory Reset Washer 5 Hot, Very Warm, Warm, Cool, Cold	Saver, Low Static, Wrinkle Care, Damp Dry Signal, Drum Ligh Cycle List Edit, Signa Smart Diagnosis, Control Lock, Cycle Optimization, Wi-Fi, Remote Start, Brightness, Factory Reset Dryer	
No. of Wash/Rinse Temps Wash/Rinse Temps	Extra Rinse, Pre- wash, Drum Light, Control Lock, Signal, Wi-Fi/Remote Start, ezDispense™, Cold Wash™, Fresh Care, Delay Wash, Cycle List Edit, ezDispense™ Nozzle Clean, Smart Diagnosis, Cycle Optimization, Brightness, Factory Reset Washer 5 Hot, Very Warm, Warm, Cool, Cold	Saver, Low Static, Wrinkle Care, Damp Dry Signal, Drum Ligh Cycle List Edit, Signa Smart Diagnosis, Control Lock, Cycle Optimization, Wi-Fi, Remote Start, Brightness, Factory Reset Dryer	
No. of Wash/Rinse Temps Wash/Rinse Temps No. of Spin Speeds	Extra Rinse, Pre- wash, Drum Light, Control Lock, Signal, Wi-Fi/Remote Start, ezDispense™, Cold Wash™, Fresh Care, Delay Wash, Cycle List Edit, ezDispense™ Nozzle Clean, Smart Diagnosis, Cycle Optimization, Brightness, Factory Reset Washer 5 Hot, Very Warm, Warm, Cool, Cold	Saver, Low Static, Winkle Care, Damp Dry Signal, Drum Ligh Cycle List Edit, Signa Smart Diagnosis, Control Lock, Cycle Optimization, Wi-Fi, Remote Start, Brightness, Factory Reset Dryer	
No. of Wash/Rinse Temps Wash/Rinse Temps No. of Spin Speeds Spin Speeds	Extra Rinse, Pre- wash, Drum Light, Control Lock, Signal, Wi-Fi/Remote Start, ezDispense™. Cold Wash™, Fresh Care, Delay Wash, Cycle List Edit, ezDispense™ Nozzle Clean, Smart Diagnosis, Cycle Optimization, Brightness, Factory Reset Washer 5 Hot, Very Warm, Warm, Cool, Cold 5 High, Medium/High,	Saver, Low Static, Winkle Care, Damp Dry Signal, Drum Ligh Cycle List Edit, Signa Smart Diagnosis, Control Lock, Cycle Optimization, Wi-Fi, Remote Start, Brightness, Factory Reset Dryer	
DETAILS No. of Wash/Rinse Temps Wash/Rinse Temps No. of Spin Speeds Spin Speeds Max RPM Water Levels	Extra Rinse, Pre- wash, Drum Light, Control Lock, Signal, Wi-Fi/Remote Start, ezDispense TM , Cold Wash TM , Fresh Care, Delay Wash, Cycle List Edit, ezDispense TM Nozzle Clean, Smart Diagnosis, Cycle Optimization, Brightness, Factory Reset Washer 5 Hot, Very Warm, Varm, Cool, Cold 5 High, Medium/High, Medium, Low, No Spin	Saver, Low Static, Winkle Care, Damp Dry Signal, Drum Ligh Cycle List Edit, Signa Smart Diagnosis, Control Lock, Cycle Optimization, Wi-Fi, Remote Start, Brightness, Factory Reset Dryer	
No. of Wash/Rinse Temps Wash/Rinse Temps No. of Spin Speeds Spin Speeds Max RPM	Extra Rinse, Pre- wash, Drum Light, Control Lock, Signal, Wi-Fi/Remote Start, ezDispense ^{IM} , Cold Wash ^{IM} , Fresh Care, Delay Wash, Cycle List Edit, ezDispense ^{IM} Nozzle Clean, Smart Diagnosis, Cycle Optimization, Brightness, Factory Reset Washer 5 Hot, Very Warm, Warm, Cool, Cold 5 High, Medium/High, Medium, Low, No Spin 1300	Saver, Low Static, Winkle Care, Damp Dry Signal, Drum Ligh Cycle List Edit, Signa Smart Diagnosis, Control Lock, Cycle Optimization, Wi-Fi, Remote Start, Brightness, Factory Reset Dryer	
No. of Wash/Rinse Temps Wash/Rinse Temps No. of Spin Speeds Spin Speeds Max RPM Water Levels	Extra Rinse, Pre- wash, Drum Light, Control Lock, Signal, Wi-Fi/Remote Start, ezDispense TM , Cold Wash TM , Fresh Care, Delay Wash, Cycle List Edit, ezDispense TM Nozzle Clean, Smart Diagnosis, Cycle Optimization, Brightness, Factory Reset Washer 5 Hot, Very Warm, Warm, Cool, Cold 5 High Medium/High, Medium, Low, No Spin 1300 Load Sensing	Saver, Low Static, Winkle Care, Damp Dry Signal, Drum Ligh Cycle List Edit, Signa Smart Diagnosis, Control Lock, Cycle Optimization, Wi-Fi, Remote Start, Brightness, Factory Reset Dryer	

	-	-
Manual Dry Times	-	60 min., 50 min., 40 min., 30 min., 20 min.
FABRIC CARE FEATURES	Washer	Dryer
AI DD™	Yes	-
TurboWash™ 360 Technology	Yes	-
Steam Technology	Yes	-
Allergiene™ Cycle	Yes (Cloud Cycle)	-
Sanitary Cycle	Yes	-
Al Sensor Dry™	-	Yes
Sensor Dry	-	Yes
Precise Temperature Control with Variable Heater	-	Yes
Steam Technology	-	Yes (TurboSteam™)
CONVENIENCE FEATURES	Washer	Dryer
Vibration sensing (Cabinet Vibration sensor)	Yes	-
TrueBalance™ Anti-Vibration System	Yes	-
4 Tray Dispenser	Prewash, Main Wash (with liquid detergent cup), Bleach, Fabric Softener	-
End of Cycle Signal	Yes	-
LoadSense	Yes	-
Soil Level Sense	Yes	-
Control Lock	Yes	Yes
Auto Suds Removal	Yes	-
Leveling Legs	4 Adjustable Legs	4 Adjustable Legs
Drum Light	Yes	-
Remaining Time Display/ Status Indicator(s)	Yes	Yes
3 Minute Installation Check	-	Yes
End of Cycle Signal	-	Yes
Drum Light	-	Yes
FlowSense™ Duct Clogging Indicator	-	Yes
Wrinkle Care Option	-	Yes
Venting Option	-	Electric: 3 Way Venting / Gas: 2 Way Venting
ThinQ [®] TECHNOLOGY	Washer	Dryer
SmartDiagnosis™ (v3.0)	Y	es
Wi-Fi	Y	es
ThinQ Care	Y	es
Remote Start and Cycle Monitor	Y	es
Energy Monitoring	Y	es
Tub Clean Coach	Yes	-
MOTOR AND AGITATOR	Washer	Dryer
Motor Type	Inverter Direct Drive Motor	-
Axis	Horizontal	-





G

STUDIO

MATERIALS AND FINISHES	Washer	Dryer
NeveRust™ Stainless Steel Drum	٢	′es
Control Panel	Plastic	
Top Plate	Steel	
Cabinet	Painted Steel	
Door / Rim	Large Circle Chrome Rim	
Door Cover	Tinted Round Tempered Glass	
All Available Colors	Noble Steel	
CERTIFICATION	Washer	Dryer
AAFA	Yes	-
POWER SOURCE	Washer	Dryer
Ratings	CSA Listed	-
Electrical Requirements	120V, 10 Amps	-
Туре	Electric	-
Ratings	-	CSA Listed
Electrical Requirements	-	240V, 30 Amps (Electric) / 120V, 15 Amps (Gas)
Туре	-	Electric / Gas
BTU Rating	-	Gas: 20,000
LP Conversion Kit	-	383EEL3002D
Side Venting Kit	-	3911EZ9131X
DIMENSIONS	Washer	Dryer
Product (WxHxD)	27" x 74 3/8" x 32 5/8"	
Depth with Door Open	58" D with door open	
Carton (WxHxD)	30 1/16" x 79 11/32" x 33 23/32"	
Weight (Product/Carton)	Electric: 333 lbs. / 368 lbs. / Gas: 336 lbs. / 371 lbs.	
LIMITED WARRANTY	Washer	Dryer
Parts and Labor	2 Year	
Drum	3 Years	
Direct Drive Motor	10 Years	-
UPC CODES		
UPC CODES SWWE50N3 (Noble Steel)	195174054413	

© 2023 LG Electronics USA, Inc. All rights reserved. "LG Life's Good" is a registered trademark of LG Corp. All other product and brand names are trademarks or registered trademarks of their respective owners. Design, features and specifications are subject to change without notice. Non-metric weights and measurements are approximate. Some features may require Internet access. Content and services may vary by product and are subject to change without notice. 2/8/23

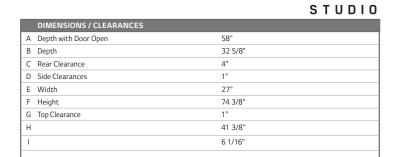
1

SWWE50N3/SWWG50N3 Laundry Center

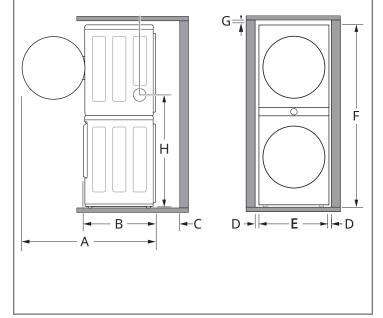
QUICK INSTALL & CLEARANCES

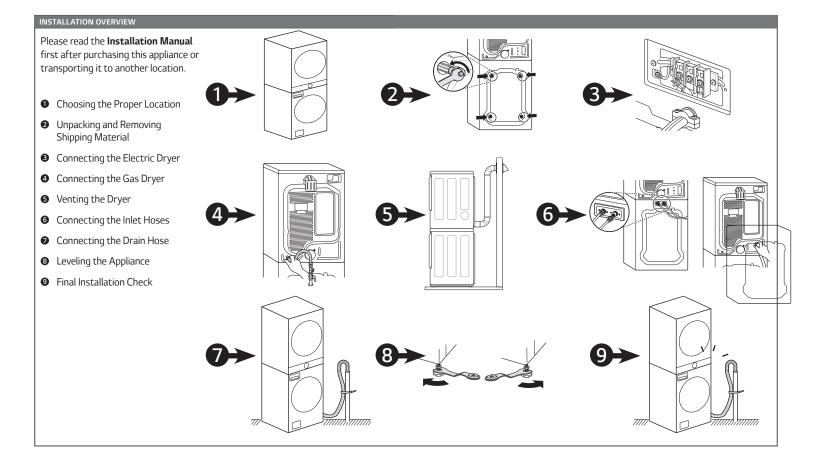
For full installation directions/clearances please refer to the corresponding User Manual and Installation Guide.

POWER SOURCE	WASHER	DRYER
Ratings	CSA & UL Listed	-
Electrical Requirements	120V, 10 Amps	
Туре	Electric	
Ratings	_	CSA & UL Listed
Electrical Requirements	-	120V, 15 Amps (Gas) 240V 30 Amps (Electric)
Туре	_	Gas / Electric
BTU Rating	_	20,000 Feet
LP Conversion Kit	_	383EEL3002D
Side Venting Kit	_	383EEL9001B
Rack	_	Yes
CERTIFICATION	WASHER	DRYER
AAFA	Yes	-
Intertek	Yes(Sanitary cycle)	Yes(Antibacterial cycle)



G





© 2020 LG Electronics USA, Inc. All rights reserved. "LG Life's Good" is a registered trademark of LG Corp. All other product and brand names are trademarks or registered trademarks of their respective owners. Design, features and specifications are subject to change without notice. Non-metric weights and measurements are approximate. Some features may require Internet access. Content and services may vary by product and are subject to change without notice. 11/17/22