**INSIGNIA**<sup><sup>™</sup></sup>

firetv edition

# **QUICK SETUP GUIDE** 43"/50"/55" 60 Hz LED TV 4K ULTRA HD NS-43DF710NA21 / NS-50DF710NA21 /

NS-55DF710NA21

## INCLUDED ACCESSORIES Voice Remote with Alexa

and two AAA batteries





TV stands

Self tapping screws (4mm x 20mm length) (4pcs.)

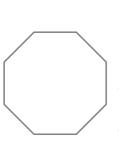
50" 55" TV stands



**f**ff M4 screws (20 mm length) (4pcs.)

Power cord





# STOP

Before using your new product, please read these instructions to prevent any damage.

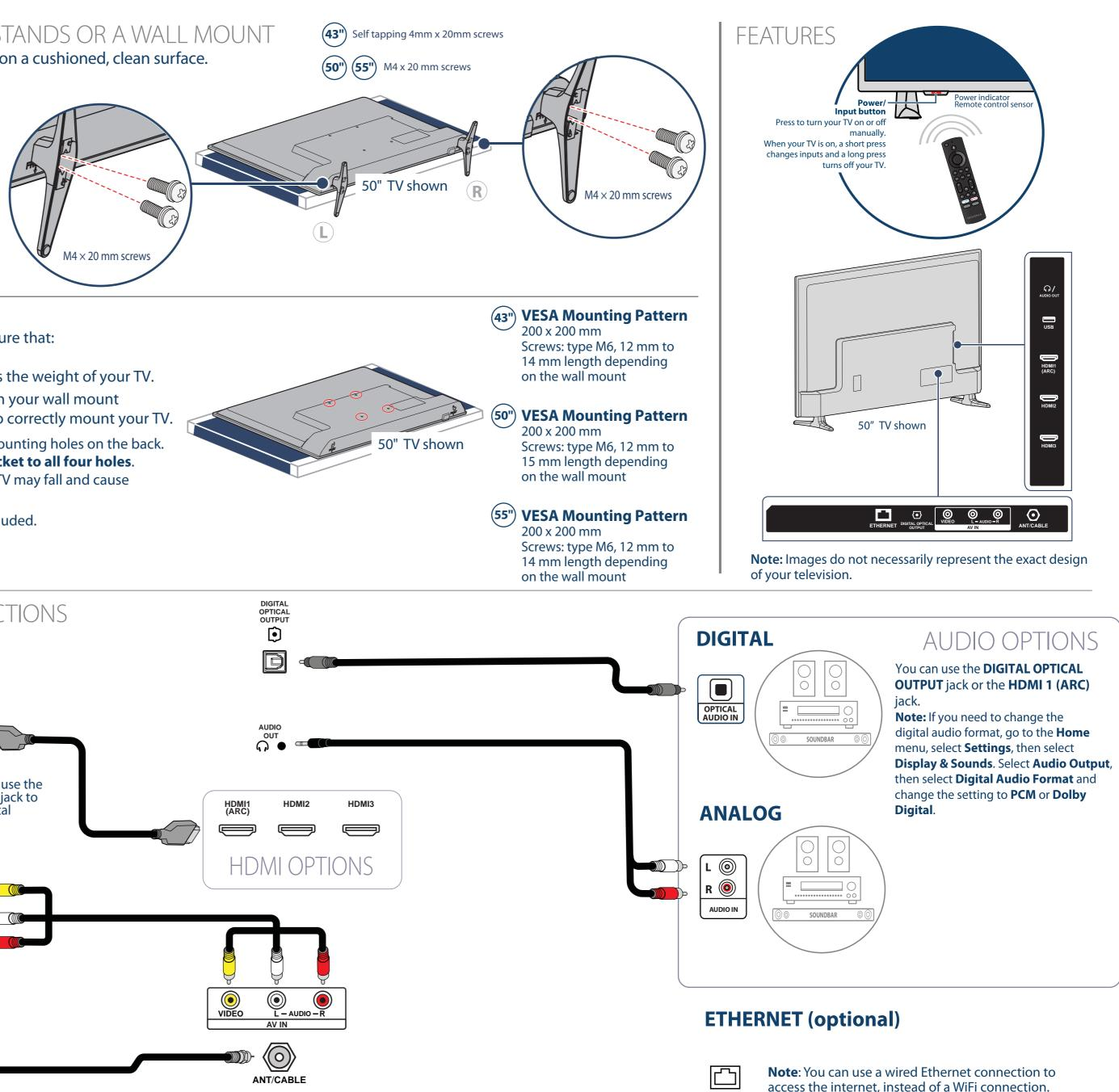
Do not plug your power cord in until all other devices have been connected.



# INSTALLING THE STANDS OR A WALL MOUNT Place your TV face-down on a cushioned, clean surface.

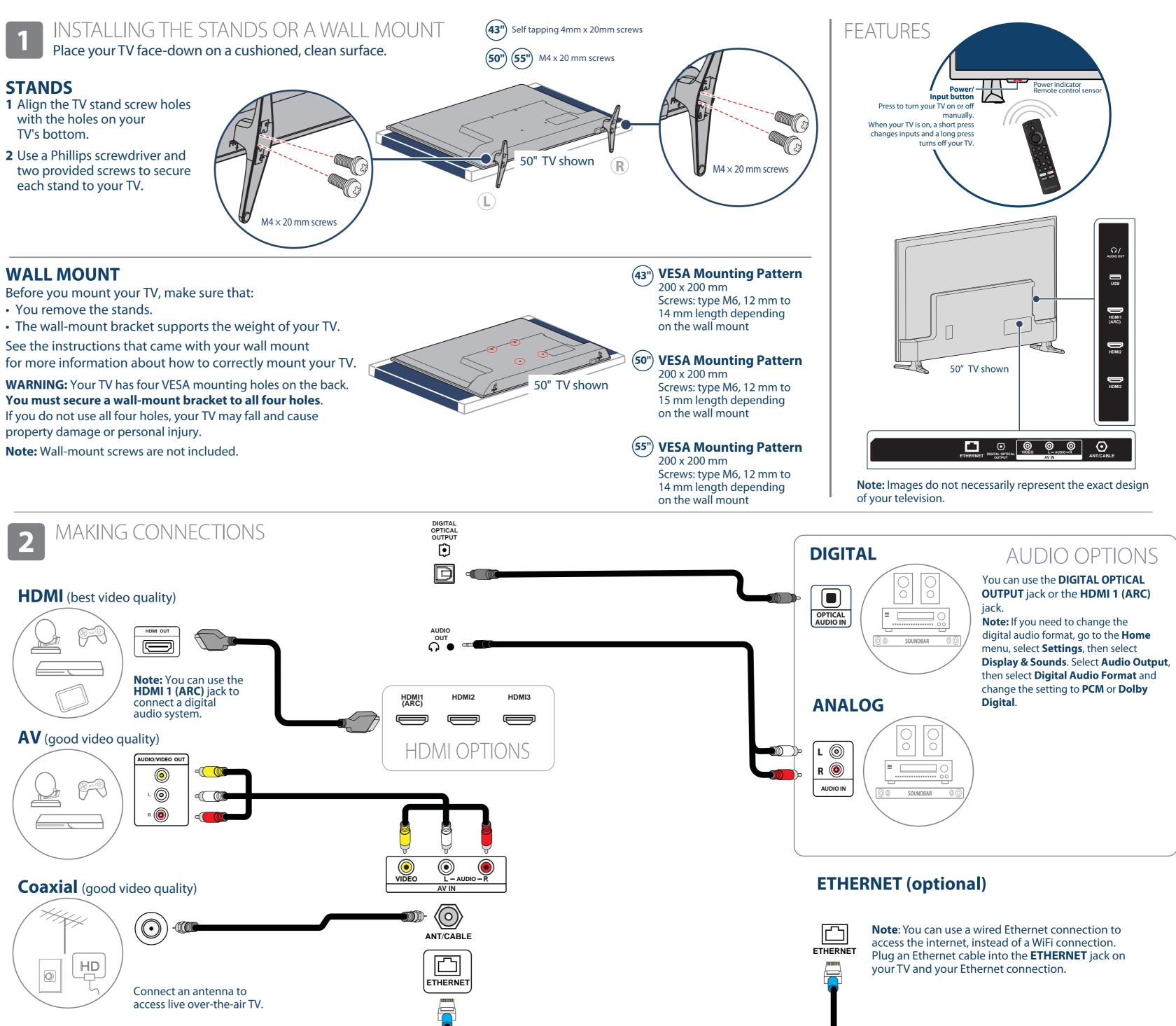
# **STANDS**

- with the holes on your TV's bottom.
- two provided screws to secure each stand to your TV.



# WALL MOUNT


See the instructions that came with your wall mount



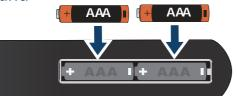


# FURNING ON YOUR TV

**1** Plug the power cord into the back of your TV and a power outlet.



2 Remove the remote control cover and install the batteries.



on your Voice Remote with Alexa **3** Press

4 Follow the on-screen instructions.

# COMPLETE THE ON-SCREEN SETUP

Your TV should automatically pair to your new Voice Remote with Alexa.

- 1 If your remote is not paired, press 🗿. If you continue to have issues, re-insert or replace the batteries and try again.
- **2** Select your Wi-Fi network from the displayed network list. Note: If your Wi-Fi network is password protected, enter your network password using the on-screen keyboard. If your network is hidden, select the Join Other Network tile.
- **3** Select your experience: **Full** (recommended) or **Basic**.
- Select Full to access live TV, over tens of thousands of streaming movies and TV episodes, thousands of apps, and Alexa skills. To get started, sign into or sign up for a free Amazon account.
- Select **Basic** to access live TV and the six preset streaming apps. Alexa and the full Appstore are not included.
- **4** If you connected your TV to an antenna or cable wall jack: **A** Go to **Settings > Live TV > Channel Scan**. **B** Follow the on-screen instructions to scan for channels.

Note: To browse and watch live TV, use the **On Now** row or press (i) on your remote.

# USING YOUR VOICE REMOTE WITH ALEXA

ect firms a selection or action. nu vates contextual commands on the screen. y / Pause
vates contextual commands on the screen.
umes or pauses playback.
<b>ward</b> : forward (long press) and skip ahead (short ss). Behavior varies by app.
nnel ▲ goes to the next live TV channel, an nnel ◄ goes to the previous live TV channel, an
tings (gear) vates quick settings overlay
ents ens a row of recently watched content so can easily switch between content.
f <b>lix</b> nches Netflix from any screen or when your
s off. <b>2</b> nches App 2 from any screen or when TV is
iu / i: p <b>r</b>

# FIND YOUR USER GUIDE ONLINE

1 Go to www.insigniaproducts.com 2 Use the search bar to find NS-43DF710NA21, NS-50DF710NA21, or NS-55DF710NA21

3 Select Support & Downloads.

4 Next to User Guide, select the language you want.

# **INSIGNIA**<sup><sup>m</sup></sup>

# firetv edition

## A Smarter TV Is Here

4K Picture Quality, Fire TV Experience Built-in, **Voice Remote with Alexa** 



#### Access Your Favorite Content – All Through One Home Screen

Fire TV Edition seamlessly integrates live over-the-air TV and streaming channels on a unified home screen



#### **Endless Entertainment – Netflix, Prime Video,** YouTube, Hulu, HBO, and more

Watch over 500,000 streaming movies and TV episodes with access to tens of thousands of channels, apps, and Alexa skills



#### **Control It All With Your Voice – Voice Remote** with Alexa

Use your voice to watch live TV, launch apps, search for titles, play music, switch inputs, control smart home devices, and more

Full Experience required to access all features described.

### **ONE-YEAR LIMITED WARRANTY**

Visit www.insigniaproducts.com for details.

#### **NEED ADDITIONAL HELP?**

Check out our **Support Community** at http://community.insigniaproducts.com/ for helpful information from other Insignia TV owners.

#### WE'RE HERE FOR YOU

www.insigniaproducts.com For customer service, call: **1-877-467-4289** (U.S./Canada)

### **CONTACT AMAZON FIRE TV CUSTOMER SERVICE**

www.amazon.com/deviceservices/support



For DTS patents, see http://patents.dts.com. Manufactured under license from DTS, Inc. DTS, the Symbol, DTS and the Symbol together, and DTS Studio Sound are registered trademarks or trademarks of DTS, Inc. in the United States and/or other countries. © DTS, Inc. All Rights Reserved.

#### **AMAZON TERMS & POLICIES**

Before using Fire TV Edition, please read the terms located at

www.amazon.com/deviceservices/support. Please also read all terms and policies for services related to Fire TV Edition, including but not limited to Amazon's Privacy Notice located at <u>www.amazon.ca/privacy</u>, Amazon's Conditions of Use located at www.amazon.ca/conditionsofuse, and any other terms or usage provisions available at

www.amazon.com/deviceservices/support. All terms, rules, notices, policies, and provisions are, collectively, the "Agreements." By

using Fire TV Edition, you agree to be bound by the terms of the Agreements.

Amazon, Fire, and all related marks are trademarks of Amazon.com, Inc. or its affiliates.

Certain services are subject to change at any time, may not be available in all areas, or in 4K UHD, and may require separate subscriptions.

#### U.S. and Canada:

INSIGNIA is a trademark of Best Buy and its affiliated companies. Registered in some countries. Distributed by Best Buy Purchasing, LLC 7601 Penn Ave South, Richfield, MN 55423 U.S.A.

©2020 Best Buy. All rights reserved.